

# High-reliability discrete products and engineering services since 1977

### MBR6045PT

### **60 A SCHOTTKY RECTIFIER**

#### **FEATURES**

- Available as "HR" (high reliability) screened per MIL-PRF-19500, JANTX level. Add "HR" suffix to base part number.
- Available as non-RoHS (Sn/Pb plating), standard, and as RoHS by adding "-PBF" suffix.

#### **MAXIMUM RATINGS**

Rating	Symbol	MBR6045PT	Unit
Peak repetitive reverse voltage	V <sub>RRM</sub>		
Working peak reverse voltage	$V_{RWM}$	45	V
DC blocking voltage	V <sub>R</sub>		
Average rectified forward current (Rated V <sub>R</sub> )	I <sub>F(AV)</sub>	60 @ T <sub>C</sub> = 125°C	А
Peak repetitive forward current (Rated V <sub>R</sub> , square wave, 20 kHz)	I <sub>FRM</sub>	60 @ T <sub>C</sub> = 90°C	А
Peak repetitive reverse surge current (2.0μs, 1.0 kHz)	I <sub>RRM</sub>	2	А
Non-repetitive peak surge current			
(surge applied at rated load conditions, halfwave, single phase, 60Hz)	I <sub>FSM</sub>	500	A
Operating junction temperature range	T,	-65 to +175	°C
Storage junction temperature range	T <sub>stg</sub>	-65 to +175	°C
Peak surge junction temperature (forward current applied)	T <sub>J(pk)</sub>	175	°C
Voltage rate of change	dv/dt	10000	V/µs
Maximum thermal resistance			
Junction to case	R <sub>eJC</sub>	1.0	°C/W
Junction to ambient	$R_{\Theta JA}$	60	

#### **ELECTRICAL CHARACTERISTICS** (T<sub>A</sub> = 25°C unless otherwise specified)

Parameter	Symbol	MBR6045PT		Unit
		Typical	Maximum	
Instantaneous forward voltage (1)				
$(I_F = 30A, T_C = 25^{\circ}C)$		0.55	0.62	.,
$(I_F = 30A, T_C = 125^{\circ}C)$	$V_{F}$	0.51	0.55	V
$(I_F = 60A, T_C = 25^{\circ}C)$		0.70	0.75	
Instantaneous reverse current (1)				
(Rated dc voltage, $T_c = 25^{\circ}C$ )	I <sub>R</sub>	0.2	1.0	mA
(Rated dc voltage, T <sub>c</sub> = 125°C)		35	50	



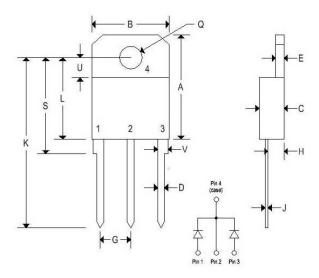
# High-reliability discrete products and engineering services since 1977

## MBR6045PT

### 60 A SCHOTTKY RECTIFIER

### MECHANICAL CHARACTERISTICS

Case	TO-218AC	
Marking	Alpha-numeric	
Pin out	See below	



	TO-218AC				
	Inches		Millimeters		
	Min	Max	Min	Max	
Α	0.749	0.771	19.000	19.600	
В	0.551	0.570	14.000	14.500	
С	0.165	0.185	4.200	4.700	
D	0.040	0.051	1.000	1.300	
E	0.058	0.064	1.450	1.650	
G	0.206	0.225	5.210	5.720	
Н	0.103	0.118	2.600	3.000	
J	0.016	0.023	0.400	0.600	
K	1.123	1.259	28.500	32.000	
L	0.579	0.602	14.700	15.300	
Q	0.158	0.167	4.000	4.250	
S	0.689	0.712	17.500	18.100	
U	0.134	0.149	3.400	3.800	
٧	0.060	0.078	1.500	2.000	



# High-reliability discrete products and engineering services since 1977

### MBR6045PT

### **60 A SCHOTTKY RECTIFIER**

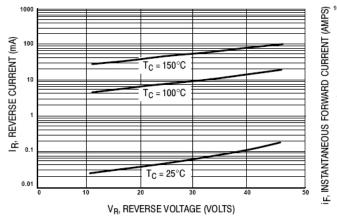


Figure 1. Typical Reverse Current

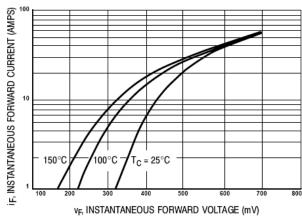


Figure 2. Typical Forward Voltage